FLUGHAFEN WIEN AG









2015: New passenger record at Vienna Airport

→ All-time high passenger volume of 22.8 million (+1.3%)

→ Effects of crisis in Eastern Europe more than compensated by growth in flight traffic to North America, Middle East and Far East

Vienna Airport's long-haul strategy is successful!

Vienna Airport in the premier league: 4-Star ranking and Best Airport Staff Europe



Traffic development of Vienna Airport in 2015

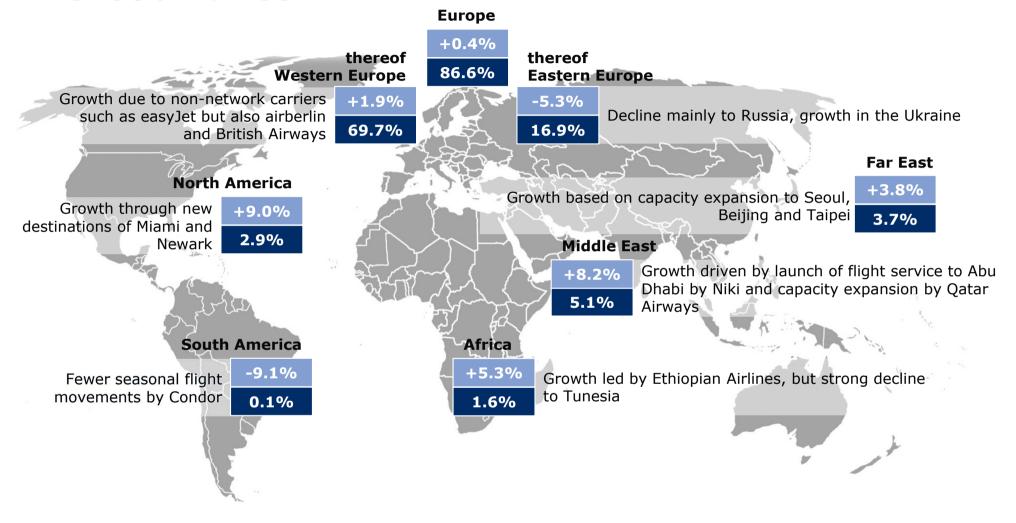
	2015	2014	Δ in %
Passengers (in million)	22.78	22.48	+1.3
Local passengers (in million)	16.38	15.87	+3.2
Transfer passengers (in million)	6.30	6.53	-3.6
Flight movements (in 1,000)	226.81	230.78	-1.7
MTOW (in million of tonnes)	8.40	8.18	+2.6
Seat load factor (in %)	74.3	75.0	+0.7%p
Cargo incl. trucking (in 1,000 tonnes)	272.58	277.53	-1.8

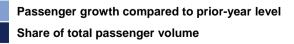
Passenger development of strategic investments in 2015:

Malta: +7.7%, Kosice: +15.1%



75 airlines with 181 destinations in 73 countries



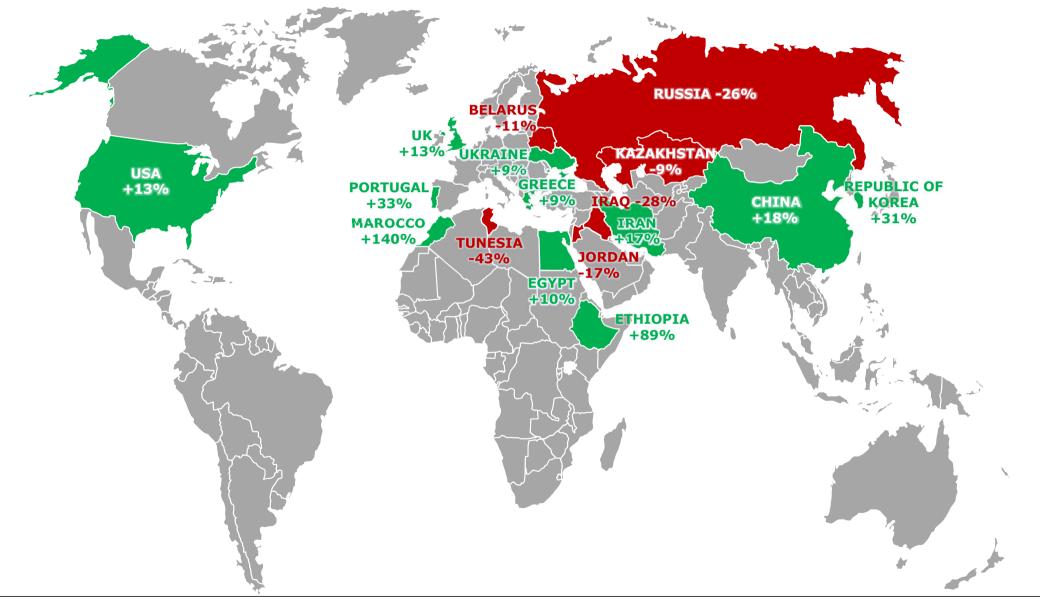


Departed passengers, figures for 2015 and development compared to 2014



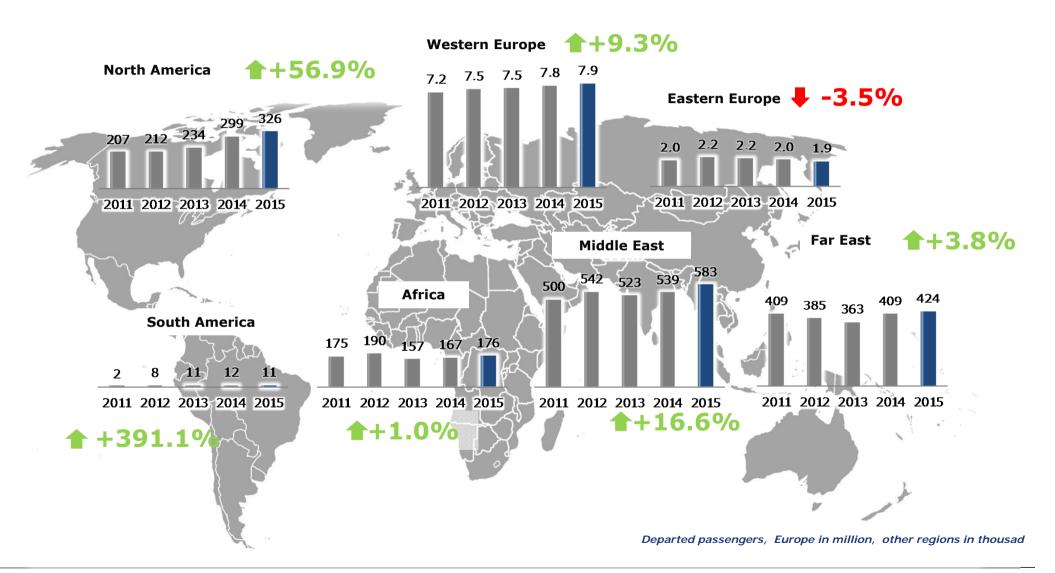
Country highlights in 2015

Total passengers, year-on-year change





Strong passenger growth on long-haul routes since 2011





Shares of scheduled carriers

2015	Share in %	Passengers	PAX Δ% vs.2014
1. Austrian	45.6	10,388,250	-3.1
2. NIKI	10.6	2,411,068	-2.9
3. airberlin	6.4	1,463,938	4.5
4. Lufthansa	3.9	898,358	-15.9
5. germanwings & Eurowings	3.9	881,770	23.7
6. Turkish Airlines	2.1	486,764	-2.0
7. British Airways	2.0	451,705	12.1
8. Emirates	1.7	393,712	7.5
9. SWISS	1.6	368,375	-2.8
10. easyJet ¹	1.5	336,154	90.0
11. KLM Royal Dutch Airlines	1.5	333,811	8.6
12. Air France	1.2	279,469	1.8
13. Aeroflot	1.2	265,827	3.7
14. Iberia	0.9	203,798	0.3
15. Brussels Airlines	0.9	201,415	1.1
Others	15.0	3.410,640	12.4
Total	100.0	22,775,054	1.3
thereof Lufthansa Group ²	56.6	12,895,615	-2.4
thereof airberlin & NIKI	17.0	3,875,006	-0.2

⁷ 1) easyJet: including easyJet Switzerland



²⁾ Lufthansa Group: Austrian Airlines, Lufthansa, Germanwings, Eurowings, SWISS, Brussels Airlines, SunExpress, SunExpress Deutschland,

New Routes/Flight Service Cancelled in 2016

Alitalia

New: Shanghai, Isfahan, Bari, Havana (starting in the autumn)
Terminated: Baku, Kharkov, Dubai, Palma, Rostov, seasonal stop:
Astana, Barcelona, St. Petersburg

New: Faro, Split, Dubrovnik
Terminated: Athena, Moscow,
Munich, Sharm El Sheikh, Tel Aviv,
seasonal stop: Malta

reduction to Berlin, Düsseldorf, Hamburg and Hannover

Alitalia Terminated: Milan, Rome → easyJet

easyJet

New: Edinburgh, Naples, Frequency increases to Amsterdam, Berlin-Schönefeld, London-Luton

Terminated: Rome

→ Transaero



Terminated: St. Petersburg, Moscow

Additions:

- **Eurowings:** Alicante, Bastia, Faro, Rome and Valencia **Eurowings**
- → Jet2com: Edinburgh Jet2.com



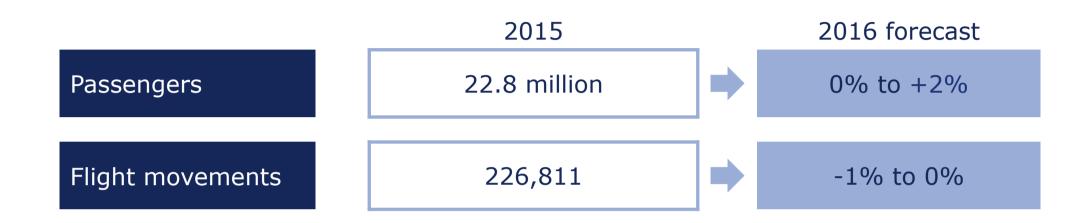
- SAS: Copenhagen
- Transavia: Expanded service to Rotterdam, new to Paris Orly







Traffic forecasts for 2016



- → Crises continue Pressure remains perceptible on Vienna Airport as
 CEE flight hub Ticket tax is competitive disadvantage
- Slightly optimistic outlook for passenger volume in the entire year 2016
 enhanced seasonality
- Ongoing flat development of flight movements is expected



In the top 10: Vienna Airport is a 4-Star Airport

- → Our service initiative is internationally acclaimed
- → Two awards from Skytrax in 2015:
 "4-Star Airport" and "Best Airport Staff Europe"
- → Vienna Airport in good company:
 Only 10 European airports boast a 4-Star rating
 (AMS, BCN, CPH, DUS, FRA, LHR, CDG, ZRH, HEL, VIE)







CORPORATE DEVELOPMENT AND FINANCIAL GUIDANCE FOR 2016









Optimism for 2016: Continuation of sustainably positive business development expected

Improvements in all dimensions of a sustainable corporate development:

- Profitability Productivity increase to the same level as the very best, and successful debt reduction
- → Quality High customer satisfaction
- → Ecology Enhanced energy efficiency (+11% in 2012-2014)
- → Social High employee satisfaction/Reduction in the accident frequency rate/Social responsibility (accommodations for refugees)



Expectations for 2016

- → Further increase in revenue, EBITDA and net profit
- Ongoing debt reduction
- → Higher dividends for 2015 thanks to improved earnings
- → Higher level of investments of about € 95 million (e.g. runway renovation, expansion of Air Cargo Center, energy supply/photovoltaics etc.)
- → New business location projects create additional jobs large international investment project about to be finalized further expansion of the Airport City



Successful location development – The Airport City continues to grow



→ Successful site marketing: Five new companies with over 500 employees set up business operations at the airport site (Makita, Cargo Partner, Kühne + Nagel, Eurowings, EVA Air)



→ Further expansion of service offering: Fitness center opened in 2015



→ 2016: Construction begin on the new MOXY hotel (opening in 2017), Cargo Partner, Makita



→ Start of project development work on Office Park 4

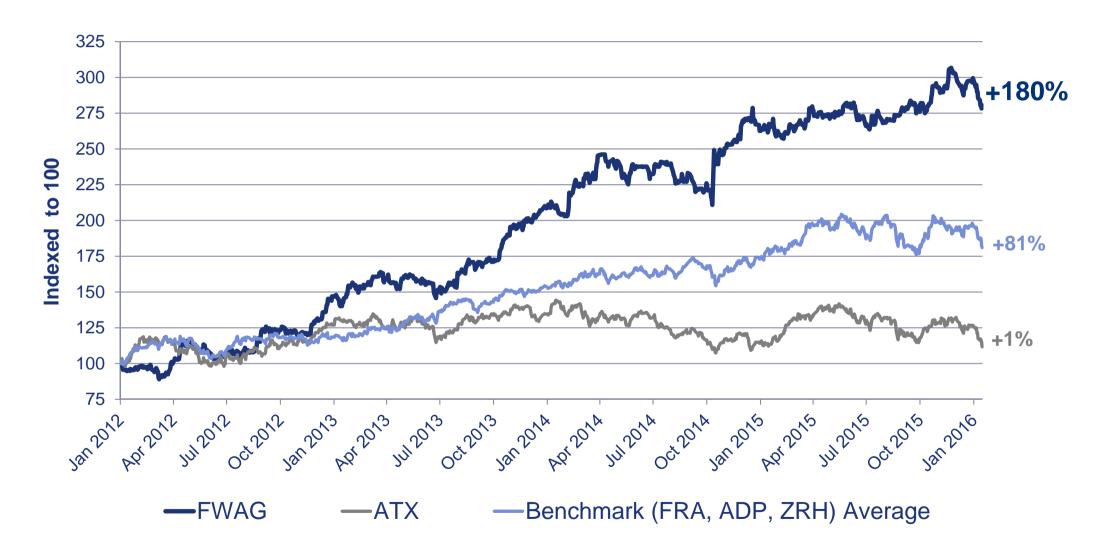


→ Hermione acquisition adds more than 25,000 m² of additional development property in the core area of airport operations.





Share price development since January 2012: +180%, market capitalization over € 1.7 billion





Outlook 2016 – Targeted earnings improvement

Outlook 2016 (Targets 2015)

Revenue

> € 675 million (> € 650 million)

EBITDA

> € 280 million (> € 260 million)

Net profit

≥ € 105 million (> € 95 million)

Net debt

-

≤ € 400 million (≤ € 500 million)

CAPEX

~ € 95 million (~ € 65 million)





